SIEMENS

Data sheet 3RW30 47-1BB04



SIRIUS SOFT STARTER, SIZE S3, 106A, 55KW/400V, 40 DEGREES, 200-480V AC, 24V AC/DC, SCREW TERMINALS

General technical data:		
product brand name	SIRIUS	
Product feature		
 integrated bypass contact system 	Yes	
Thyristors	Yes	
Product function		
 Intrinsic device protection 	No	
 motor overload protection 	No	
 Evaluation of thermistor motor protection 	No	
External reset	No	
 Adjustable current limitation 	No	
• inside-delta circuit	No	
Product component Motor brake output	No	
Equipment marking acc. to DIN EN 61346-2	Q	
Equipment marking acc. to DIN 40719 extended according to IEC 204-2 acc. to IEC 750	G	

Power Electronics:		
Product designation		soft starters for standard applications
Operating current		
• at 40 °C Rated value	Α	106
• at 50 °C Rated value	Α	98
• at 60 °C Rated value	Α	90
Mechanical power output for three-phase motors		
● at 230 V		

— at standard circuit at 40 °C Rated value	W	30 000
● at 400 V		
 at standard circuit at 40 °C Rated value 	W	55 000
yielded mechanical performance [hp] for three-phase	metric	30
AC motor at 200/208 V at standard circuit at 50 °C	hp	
Rated value		
Operating frequency Rated value	Hz	50 60
Relative negative tolerance of the operating	%	-10
frequency		
Relative positive tolerance of the operating frequency	%	10
Operating voltage at standard circuit Rated value	V	200 480
Relative negative tolerance of the operating voltage at standard circuit	%	-15
Relative positive tolerance of the operating voltage at standard circuit	%	10
Minimum load in % of I_M	%	10
Continuous operating current [% of le] at 40 °C	%	115
Active power loss at operating current at 40 °C during	W	21
operation typical		
Control electronics:		
Type of voltage of the control supply voltage		AC/DC
Control supply voltage frequency 1 Rated value	Hz	50
Control supply voltage frequency 2 Rated value	Hz	60
Relative negative tolerance of the control supply	%	-10
voltage frequency		
Relative positive tolerance of the control supply	%	10
voltage frequency		
Control supply voltage 1 with AC		
● at 50 Hz Rated value	V	24
• at 60 Hz Rated value	V	24
Relative negative tolerance of the control supply	%	-15
voltage with AC at 60 Hz		
Relative positive tolerance of the control supply voltage with AC at 60 Hz	%	10
Control supply voltage 1 for DC Rated value	V	24
Relative negative tolerance of the control supply voltage for DC	%	-15
Relative positive tolerance of the control supply voltage for DC	%	10
Display version for fault signal		red
Mechanical data:		
Size of engine control device		S3
Width	mm	70
Height	mm	170
	111111	110

_ op		
Mounting type		screw and snap-on mounting
mounting position		With vertical mounting surface +/-10° rotatable, with vertical mounting surface +/- 10° tiltable to the front and back
Required spacing with side-by-side mounting		
• upwards	mm	60
• at the side	mm	30
downwards	mm	40
Installation altitude at height above sea level	m	5 000
Cable length maximum	m	300
Number of poles for main current circuit		3
Connections/ Terminals:		
Type of electrical connection		
• for main current circuit		screw-type terminals
 for auxiliary and control current circuit 		screw-type terminals
Number of NC contacts for auxiliary contacts		0
Number of NO contacts for auxiliary contacts		1
Number of CO contacts for auxiliary contacts		0
Type of connectable conductor cross-section for		
main contacts for box terminal using the front		
clamping point		2x (2.5 16 mm²)
• solid		2.5 35 mm ²
• finely stranded with core end processing		4 70 mm ²
• stranded		4 70 111111
Type of connectable conductor cross-section for main contacts for box terminal using the back		
clamping point		
• solid		2x (2.5 16 mm²)
• finely stranded with core end processing		2.5 50 mm²
• stranded		10 70 mm²
Type of connectable conductor cross-section for		
main contacts for box terminal using both clamping		
points		0 (0.5 10 0)
• solid		2x (2.5 16 mm²)
 finely stranded with core end processing 		2x (2.5 35 mm²)
• stranded		2x (10 50 mm²)
Type of connectable conductor cross-section for AWG conductors for main contacts for box terminal		
using the back clamping point		10 2/0
using the front clamping point		10 2/0
- using the nont damping point		10 E/0

190

mm

• using both clamping points

Depth

2x (10 ... 1/0)

Type of connectable conductor cross-section for DIN	
cable lug for main contacts	
finely stranded	2 x (10 50 mm²)
• stranded	2x (10 70 mm²)
Type of connectable conductor cross-section for auxiliary contacts	
• solid	2x (0.5 2.5 mm²)
• finely stranded with core end processing	2x (0.5 1.5 mm²)
Type of connectable conductor cross-section for AWG conductors	
• for main contacts	2x (7 1/0)
• for auxiliary contacts	2x (20 14)

Ambient conditions:		
Ambient temperature		
 during operation 	°C	-25 + 60
during storage	°C	-40 +80
Derating temperature	°C	40
Protection class IP		IP00

Certificates/ approvals:

General Product Approval EMC Test
Certificates











Type Test
Certificates/Test
Report

other

Environmental Confirmations

Declaration of Conformity

other

UL/CSA ratings:		
yielded mechanical performance [hp] for three-phase		
AC motor		
● at 220/230 V		
— at standard circuit at 50 °C Rated value	metric hp	30
● at 460/480 V		
— at standard circuit at 50 °C Rated value	metric hp	75
Contact rating of the auxiliary contacts acc. to UL		B300 / R300

Further information

Information- and Downloadcenter (Catalogs, Brochures,...)

http://www.siemens.com/industrial-controls/catalogs

Industry Mall (Online ordering system) http://www.siemens.com/industrymall

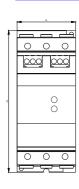
Cax online generator

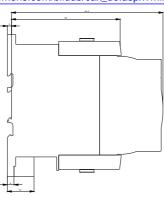
http://support.automation.siemens.com/WW/CAXorder/default.aspx?lang=en&mlfb=3RW30471BB04


Service&Support (Manuals, Certificates, Characteristics, FAQs,...)

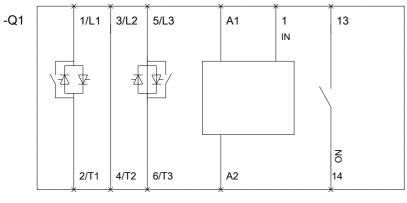
https://support.industry.siemens.com/cs/ww/en/ps/3RW30471BB04

Image database (product images, 2D dimension drawings, 3D models, device circuit diagrams, EPLAN macros, ...) http://www.automation.siemens.com/bilddb/cax_de.aspx?mlfb=3RW30471BB04&lang=en









last modified: 27.04.2015